MICHAEL HOFER

- Sunrise Colony
- Etzikom, Alberta

.







Transitioning to Aviary Systems


- Takes a different mindset
- Lighting
- Feed times
- Teaching birds to jump and to use the nest
- Litter depth/ Dust
- Ventilation and Temperature
- Placing birds/Depopulating at end of lay






- T shaped for ease of moving birds
- No misting/cooling system
- Plan for the future.

Pullet Barn-Jumpstart




- Access to litter at 6-7 weeks.
- No manure belts
- No access underneath system
- 2 heat sources
- 3 dimmers





Pullet Barn-1 Week Old



- Intermittent light program.
 4h light/2h dark
- 11 hours of light

Pullet Barn

2-Weeks Old










6-7 Weeks Old






Pullet Barn

Clean Out





Aviary Barn



Aviary Barn

19-Weeks Old


22-Weeks Old



30-min before lights out

Aviary Barn

Lights Out







- Aviary Barn 66-Weeks Old
 - Keep litter low to manage dust and out of nest eggs.
 - Feather cover
 - .22% sodium level in diet.
 - Peck Stones

Aviary Barn

Conventional Barn

Sunrise Layers Report for Flock #		Lohmann- Lite		Sunrise Layers Report for Flock	#	Lohmann- Lite	
Birds Were Placed On Number Of Birds Housed Flock Mortality In Percent	Total Flock 12-Oct-17 11375 3.38%			Birds Were Placed On Number Of Birds Housed Flock Mortality In Percent	Total Flock 28-Sep-17 7160 3.56%		
Total Dozens Produced Total Eggs Per Hen Housed Gross Shippings Net Shippings Dozens Produced But Not Gross Shipped Dozens Lost To Rejects & Leakers Average Price Per Gross Doz. Shipped Total Dozens Sold At Home	306182 323.0	Feed Used In Metric Tonne Average Feed Cost Per Tonne Total Feed Cost For Flock Feed Cost Per Dozens Produced Number Of Birds Leased Lease Cost Per Bird Total Lease Bill Levy Deducted from Cheque Total Fixed Expense for this Flock	Total Flock 441.34	Total Dozens Produced Total Eggs Per Hen Housed Gross Shippings Net Shippings Dozens Produced But Not Gross Shipped Dozens Lost To Rejects & Leakers Average Price Per Gross Doz. Shipped Total Dozens Sold At Home	193753 324.7	Feed Used In Metric Tonne Average Feed Cost Per Tonne Total Feed Cost For Flock Feed Cost Per Dozens Produced Number Of Birds Leased Lease Cost Per Bird Total Lease Bill Levy Deducted from Cheque Total Fixed Expense for this Flock	Total Flock 279.39
Average Price Per Doz. Sold At Home Money Accumulated From Home Sales Money Accumulated From Premiums Premiums per Doz Gross Shipped Total Dozens To Kitchen Average Price Per Doz.To Kitchen Money Accumulated From Eggs To Kitchen Money Accumulated From (Home Eggs)		Total Fixed Expense Per Hen Housed Total Expense For This Flock Dollars Profit From Flock Net Dollars Per Hen Housed Percent Profit From Flock All Large & Over	77.78%	Average Price Per Doz. Sold At Home Money Accumulated From Home Sales Money Accumulated From Premiums Premiums per Doz Gross Shipped Total Dozens To Kitchen Average Price Per Doz. To Kitchen Money Accumulated From Eggs To Kitchen Money Accumulated From Eggs To Kitchen		Total Fixed Expense Per Hen Housed Total Expense For This Flock Dollars Profit From Flock Net Dollars Per Hen Housed Percent Profit From Flock All Large & Over	77.12%
Total Income From This Flock Total GST Deducted From Cheque Total Levy Paid On This Flock Levy Paid Per Hen Housed Income Per Hen Housed Pullet & Feed Cost Per Hen Housed Net Profit Per Hen Housed After Feed & Pullet Net Profit Per Dozen Produced Pullet Cost Per Bird Total Pullet Bill For Entire Flock		Jumbo X-Large Large Medium Small Pee-Wee B-Grade C-Grade Rejects Leakers UnderGrades	2.26% 23.72% 51.80% 17.08% 2.45% 0.47% 0.23% 1.31% 0.25% 0.43% 2.22%	Total Income From This Flock Total GST Deducted From Cheque Total Levy Paid On This Flock Levy Paid Per Hen Housed Income Per Hen Housed Pullet & Feed Cost Per Hen Housed Net Profit Per Hen Housed After Feed & Pullet Net Profit Per Dozen Produced Pullet Cost Per Bird Total Pullet Bill For Entire Flock		Jumbo X-Large Large Medium Small Pee-Wee B-Grade C-Grade Rejects Leakers UnderGrades	1.98% 24.88% 50.26% 17.70% 2.29% 0.25% 0.35% 1.54% 0.15% 0.60% 2.64%













